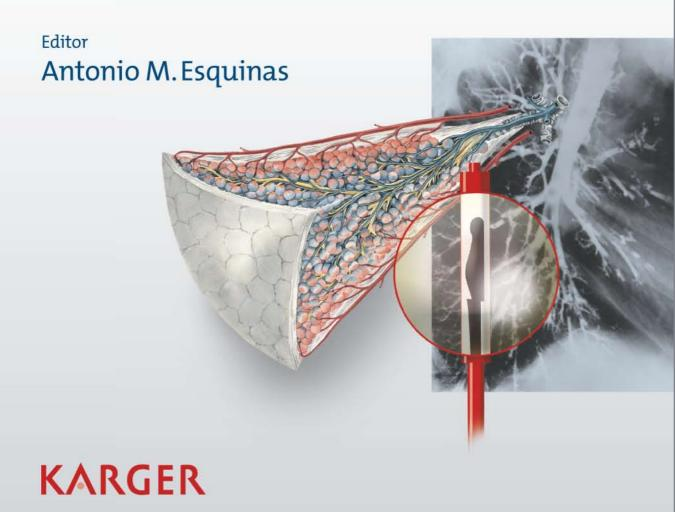

Applied Technologies in Pulmonary Medicine



Applied Technologies in Pulmonary Medicine




Applied Technologies in Pulmonary Medicine

Editor

Antonio M. Esquinas Murcia

56 figures, 9 in color and 29 tables, 2011





'To Rosario, my wife, inspiration and love for all.' Antonio M. Esquinas

Antonio M. Esquinas

Intensive Care Unit Hospital Morales Meseguer Murcia, Spain

Library of Congress Cataloging-in-Publication Data

Applied technologies in pulmonary medicine / editor, Antonio M. Esquinas.

p. ; cm.

Includes bibliographical references and indexes.

ISBN 978-3-8055-9584-1 (hard cover: alk. paper) — ISBN 978-3-8055-9585-8 (e-ISBN)

- 1. Respiratory therapy Technological innovations. 2. Respirators (Medical equipment)
- I. Esquinas, Antonio M.

[DNLM: 1. Pulmonary Medicine — Instrumentation. 2. Pulmonary Medicine – methods. 3. Biomedical Technology.

4. Respiratory Physiological Phenomena. 5. Respiratory Tract Diseases. 6. Technology, Medical — instrumentation. WF 100] RC735.I5A67 2011

615.8'36 — dc22

2010036628

Bibliographic Indices. This publication is listed in bibliographic services.

Disclaimer. The statements, opinions and data contained in this publication are solely those of the individual authors and contributors and not of the publisher and the editor(s). The appearance of advertisements in the book is not a warranty, endorsement, or approval of the products or services advertised or of their effectiveness, quality or safety. The publisher and the editor(s) disclaim responsibility for any injury to persons or property resulting from any ideas, methods, instructions or products referred to in the content or advertisements.

Drug Dosage. The authors and the publisher have exerted every effort to ensure that drug selection and dosage set forth in this text are in accord with current recommendations and practice at the time of publication. However, in view of ongoing research, changes in government regulations, and the constant flow of information relating to drug therapy and drug reactions, the reader is urged to check the package insert for each drug for any change in indications and dosage and for added warnings and precautions. This is particularly important when the recommended agent is a new and/or infrequently employed drug.

All rights reserved. No part of this publication may be translated into other languages, reproduced or utilized in any form or by any means electronic or mechanical, including photocopying, recording, microcopying, or by any information storage and retrieval system, without permission in writing from the publisher.

© Copyright 2011 by S. Karger AG, P.O. Box, CH–4009 Basel (Switzerland) www.karger.com
Printed in Switzerland on acid-free and non-aging paper (ISO 9706) by Reinhardt Druck, Basel ISBN 978–3–8055–9584–1
e–ISBN 978–3–8055–9585–8

Contents

XIII Preface

Esquinas, A.M. (Murcia)

Applied Technologies in Mechanical Ventilation

- 1 Proportional Assist Ventilation and Neurally Adjusted Ventilatory Assist Beck, J.; Sinderby, C. (Toronto, Ont.)
- 6 Time-Adaptive Mode: A New Ventilation Form for the Treatment of Respiratory Insufficiency

Dellweg, D.; Barchfeld, T.; Kerl, J.; Koehler, D. (Schmallenberg)

10 Influence of Ventilation Strategies on Hemodynamics in Hypovolemic Shock

Herff, H. (Innsbruck)

- **15 Gas Exchange during Perfluorocarbon Liquid Immersion** Davies, M.W.; Dunster, K.R. (Brisbane, Qld.)
- **19 Extracorporeal Membrane Oxygenation for Respiratory and Heart Failure in Adults** Herlihy, J.P.; Loyalka, P.; Connolly, T.; Kar, B.; Gregoric, I. (Houston, Tex.)
- **28 Automatic Control of Mechanical Ventilation Technologies** Tehrani, F.T. (Fullerton, Calif.)

Weaning Mechanical Ventilation

- **35 Corticosteroids to Prevent Post-Extubation Upper Airway Obstruction** Epstein, S.K. (Boston, Mass.)
- **FLEX: A New Weaning and Decision Support System** Tehrani, F.T. (Fullerton, Calif.)

Applied Technologies in Specific Clinical Situations

Technology in Sleep Pulmonary Disorders

Thermal Infrared Imaging during Polysomnography: Has the Time Come to Unwire the 'Wired' Subjects?

Murthy, J.N.; Pavlidis, I. (Houston, Tex.)

Technology in Cardiopulmonary Resuscitation

51 Cardiopulmonary Resuscitation with the Boussignac System

Boussignac, G. (Antony)

53 Respiratory Function Monitoring during Simulation-Based Mannequin Teaching

Schmölzer, G.M. (Melbourne, Vic./Graz); Morley, C.J. (Melbourne, Vic.)

Technology in Inhalation Therapy

60 Technological Requirements for Inhalation of Biomolecule Aerosols

Siekmeier, R.; Scheuch, G. (Gemünden)

67 Problems and Examples of Biomolecule Inhalation for Systemic Treatment

Siekmeier, R.; Scheuch, G. (Gemünden)

77 Diabetes Treatment by Inhalation of Insulin – Shine and Decline of a Novel Type of Therapy

Siekmeier, R.; Scheuch, G. (Gemünden)

Technology in Diagnosis and Pulmonary Problems

84 Endobronchial Ultrasound

Anantham, D.; Siyue, M.K. (Singapore)

Technology in Anesthesiology

89 Minimally Invasive Thoracic Surgery for Pulmonary Resections

Salati, M.; Rocco, G. (Naples)

96 Acute Lung Collapse during Open-Heart Surgery

Neema, P.K.; Manikandan, S.; Rathod, R.C. (Trivandrum)

102 Anesthesia in the Intraoperative MRI Environment

Bergese, S.D.; Puente, E.G. (Columbus, Ohio)

107 Awake Thoracic Epidural Anesthesia Pulmonary Resections

Pompeo, E.; Tacconi, F.; Mineo, T.C. (Rome)

VIII Contents

Technology in Transplants

114 Preservation of Organs from Brain-Dead Donors with Hyperbaric Oxygen Bayrakci, B. (Ankara)

Technology and Monitoring

119 Teleassistance in Chronic Respiratory Failure Patients

Vitacca, M. (Lumezzane)

126 Capnography: Gradient PACO₂ and PETCO₂

Donnellan, M.E. (Needham, Mass.)

Technology and Equipment in Transport

132 Problems of Air Travel for Patients with Lung Disease

Robson, A.G. (Edinburgh)

Respiratory Technology in Abdominal Syndromes

136 Intra-Abdominal Hypertension and Abdominal Compartment Syndrome: Measuring Techniques and the Effects on Lung Mechanics

De Keulenaer, B.L. (Fremantle, W.A.)

Critical Care Problems

Applied Technologies in Pulmonary Diagnosis

145 Pleural Effusions in Critically III Patients

Papaioannou, V.; Pneumatikos, I. (Alexandroupolis)

Infections – Ventilator-Associated Pneumonia

151 Gravitational Force and Respiratory Colonization in Mechanical Ventilation

Aly, H. (Washington, D.C.); Berra, L. (Boston, Mass.); Kolobow, T. (Bethesda, Md.)

Use of Gram Stain or Preliminary Bronchoalveolar Lavage Culture Results to Guide Discontinuation of Empiric Antibiotics in Ventilator-Associated Pneumonia Swanson, J.M.; Wood, G.C. (Memphis, Tenn.)

163 Patterns of Resolution in Ventilator-Associated Pneumonia

Myrianthefs, P.M.; Evagelopoulou, P.; Baltopoulos, G.J. (Athens)

Contents

168 Viral Infections in the Intensive Care Unit

Luyt, C.E. (Paris)

172 Healthcare-Associated Pneumonia among Hospitalized Patients

Shindo, Y.; Hasegawa, Y. (Nagoya)

Oncology and Pulmonary Complications

178 Critical Care Outcome of Lung Cancer Patients

Adam, A.K.; Soubani, A.O. (Detroit, Mich.)

Prognosis and Readmission

185 Readmission to the Intensive Care Unit for Patients with Lung Edema or Atelectasis

Matsuoka, Y.; Zaitsu, A.; Hashizume, M. (Fukuoka)

Pulmonary Rehabilitation and Technology

192 Early Mobilization in the Intensive Care Unit: Safety, Feasibility, and Benefits

Korupolu, R.; Gifford, J.M.; Zanni, J.M.; Truong, A.; Vajrala, G.; Lepre, S.; Needham, D.M. (Baltimore, Md.)

197 Evidence-Based Guidelines in Pulmonary Rehabilitation

Ries, A.L. (San Diego, Calif.)

202 Ward Mortality in Patients Discharged from the ICU with Tracheostomy

Fernandez, R.F. (Manresa)

Pulmonary Medicine in Pediatrics and Neonatology Critical Care

205 Exogenous Surfactant in Respiratory Distress Syndrome

Calkovska, A. (Martin); Herting, E. (Lübeck)

210 Hypercapnia and Hypocapnia in Neonates

Tao, L.; Zhou, W. (Guangzhou)

Respiratory Health Problems and Environment

217 Air Pollution and Health

Carvalho-Oliveira, R.; Nakagawa, N.K.; Saldiva, P.H.N. (São Paulo)

223 Air Pollution and Non-Invasive Respiratory Assessments

Nakagawa, N.K.; Nakao, M.; Goto, D.M.; Saraiva-Romanholo, B.M. (São Paulo)

231 Air Pollution, Oxidative Stress and Pulmonary Defense

Macchione, M.; Bueno Garcia, M.L. (São Paulo)

X Contents

Organization in Pulmonary Medicine

238 Mechanical Ventilation in Disaster Management


Branson, R.; Blakeman, T.C.; Rodriquez, D. (Cincinnati, Ohio)

246 Postoperative Intensive and Intermediate Care?

Weissman, C. (Jerusalem)

- 250 Author Index
- 251 Subject Index

Contents



Preface

Technological innovations in the treatment of respiratory diseases involve a critical vision of all aspects from basic physics, pathophysiology, diagnosis and treatments, to clinical experience.

Applied Technologies in Pulmonary Medicine is an updated selection of the most current original articles published on new technological advances in the diagnosis and treatment of respiratory problems. The analytical methodology is a very original aspect of this book in comparison to other textbooks on respiratory medicine, where invited authors critically present their results and the clinical implications of their findings.

The analysis includes basic areas such as pulmonary and critical care medicine, mechanical ventilation, ventilator modes (extracorporeal membrane oxygenation, time-adaptive modes, proportional assist ventilation, automatic control mechanical ventilation, etc.), new pharmacological treatments during mechanical ventilation (weaning options and post-extubation failure), the basics of pathophysiology, treatment and how to prevent ventilator-associated pneumonia (new antibiotics, viral infections and healthcare-associated pneumonia). We have also included original advances in technologies that are applied in anesthesiology and postoperative critical care (minimally invasive thoracic surgery, open-heart surgery, intraoperative and pulmonary resections) and in the preservation of organs.

Further topics that the readers will find in this book include the outcome of patients with lung cancer admitted to the ICU, new results on pulmonary rehabilitation and technologies, evidence-based guidelines and the basics on discharge from the ICU, how to optimize the problems in pediatric and neonatal critical care telemonitoring and assistance in chronic respiratory failure and capnography innovations, the newest options for diagnosis of pulmonary diseases (polysomnography, ultrasound), technology in emergency medicine such as cardiopulmonary resuscitation, and new options in inhalation therapies (macromolecules such as insulin).

Recently, two new major topics have gained the interest of all specialists engaged in the field of pulmonary medicine and related technologies: firstly the diagnosis of health respiratory problems and the environment, and secondly new concepts of organizational issues in global disaster management and the role of mechanical ventilation, guidelines and options.

The major topics in *Applied Technologies in Pulmonary Medicine* and their clinical implications have involved hard and meticulous work. It presents a novel approach to help clinicians easily understand the technologies provided in the numerous papers. We hope that the reader and younger researchers will acquire practical ideas when carrying out their laboratory and clinical trials on a daily basis.

I would like to thank all the authors as well as the following collaborators: Penny Andrews, BSN, RN, Baltimore, Md., USA; Melissa Brown, RRT-NPS, San Diego, Calif., USA; Andrea Calkovska, MD, PhD, Martin, Slovakia; Ettore Capoluongo, MD, Rome, Italy; Bart L. De Keulenaer, MD, FJFICM, East Fremantle, W.A., Australia; Emmanuel Douzinas, MD, Athens, Greece; Lothar Engelmann, MD, Leipzig, Germany; J. Pat Herlihy, MD, Houston, Tex., USA; Pavlos M. Myrianthefs, MD, PhD, Kifissia/Athens, Greece; Naomi Kondo Nakagawa, BSc, PhD, São Paulo, Brazil; Catherine S. Sassoon, MD, Long Beach, Calif., USA; Ilias I.

Siempos, MD, Athens, Greece; Giovanni Vento, MD, Rome, Italy, and M.Terese Verklan, PhD, CCNS, RNC, Houston, Tex., USA. Their efforts to reach these objectives are greatly appreciated. I personally believe that the knowledge and 'application of technologies in pulmonary medicine' will become a continuous dynamic process of ideas and experiences of trial and error, where the final conclusions can be drawn once they become routine.

Antonio M. Esquinas Murcia, Spain

XIV Preface