Advance in Barley Sciences

Guoping Zhang • Chengdao Li • Xu Liu Editors

# Advance in Barley Sciences

Proceedings of 11th International Barley Genetics Symposium





*Editors* Guoping Zhang Department of Agronomy Zhejiang University Hangzhou, China

Xu Liu Department of Agriculture and Food, government of Western Australia Australia Chengdao Li Department of Agriculture and Food, government of Western Australia Australia

ISBN 978-94-007-4681-7 ISBN 978-94-007-4682-4 (eBook) DOI 10.1007/978-94-007-4682-4 Springer Dordrecht Heidelberg New York London

Jointly published with Zhejiang University Press ISBN: 978-7-308-09790-1 Zhejiang University Press

Library of Congress Control Number: 2012954562

© Zhejiang University Press and Springer Science+Business Media Dordrecht 2013

This work is subject to copyright. All rights are reserved by the Publishers, whether the whole or part of the material is concerned, specifically the rights of translation, reprinting, reuse of illustrations, recitation, broadcasting, reproduction on microfilms or in any other physical way, and transmission or information storage and retrieval, electronic adaptation, computer software, or by similar or dissimilar methodology now known or hereafter developed. Exempted from this legal reservation are brief excerpts in connection with reviews or scholarly analysis or material supplied specifically for the purpose of being entered and executed on a computer system, for exclusive use by the purchaser of the work. Duplication of this publications, in its current version, and permission for use must always be obtained from Springer. Permissions for use may be obtained through RightsLink at the Copyright Clearance Center. Violations are liable to prosecution under the respective Copyright Law.

The use of general descriptive names, registered names, trademarks, service marks, etc. in this publication does not imply, even in the absence of a specific statement, that such names are exempt from the relevant protective laws and regulations and therefore free for general use.

While the advice and information in this book are believed to be true and accurate at the date of publication, neither the authors nor the editors nor the publishers can accept any legal responsibility for any errors or omissions that may be made. The publishers make no warranty, express or implied, with respect to the material contained herein.

Printed on acid-free paper

Springer is part of Springer Science+Business Media (www.springer.com)

## Preface

The last half century has seen extraordinary progress in barley genetics research. In the first International Barley Genetics Symposium in 1963, scientists just started to discuss a map of barley chromosomes. Today, the International Barley Genome Sequencing Consortium is at the dawn of the completion of the barley genome sequence. The regular International Barley Genetics Symposia provide an important platform for barley breeders and scientists to share their research results and understand the future trends of barley genetics research. The proceedings are not only the permanent record; they also provide key references for interested outsiders at the symposium and future barley research scientists. The organizing committee received around 150 abstracts and put them into a special volume for all symposium participants to have access, which will be helpful for improving the discussions at the poster sessions. Moreover, we have selected 38 full-length papers and published them as The Proceedings of 11th IBGS. Hopefully, they will provide in-depth content of current research and development in barley genetics and breeding.

This is the first time the symposium was held in China. Chinese scientists first participated in the Okavama Symposium in 1986, and increasing numbers of Chinese scientists joined the following symposia. However, the majority of Chinese barley research is still unknown to the international barley community except the fact that China is the world's largest beer producer and malting barley importer. Barley has been a major crop over thousands of years, and it is one of the most widely distributed crops in China. The Oing-Tibetan Plateau in south-west China is a unique agricultural region in the world with an average altitude of 4 km above sea level. Barley is still the major food crop for millions of people in this region. The harsh environments have created unique germplasm for low soil fertility, drought, frost and salinity tolerance. Tibetan barley also contains multiple functional components for human nutrition, e.g. high  $\beta$ -glucan and antioxidants. It also has unique enzyme activity and thermostability to determine barley malting quality. Tibetan barley germplasm is a highly valuable but underutilized component of the world barley gene pool. This region is arguably another centre of origin of cultivated barley. We hope that the symposium will unveil the secret of Tibetan barley, enhance

understanding of China's barley research and promote collaboration between Chinese scientists and the international barley community.

The organizing committee gratefully acknowledges financial support from the Natural Science Foundation of China, the Natural Science Foundation of Zhejiang, Zhejiang University and the K. C. Wong Education Foundation, Hong Kong. We thank the international organizing committee members for their support and guidance for this symposium. We also appreciate support from the Zhejiang University Press and the Springer Press in publishing the proceedings.

The 11th International Barley Genetics Symposium will be held in the First World Hotel, Hangzhou, China, from 15 to 20 April 2012. Hangzhou is a core city of the Yangtze River Delta and has a registered population of 3.8 million people. The city is located on Hangzhou Bay, 180 km southwest of Shanghai. It has been one of the most renowned and prosperous cities of China for much of the last 1,000 years, due in part to its beautiful natural scenery. The city's West Lake is its best-known attraction, and Hangzhou is the oriental leisure capital.

| Department of Agronomy, Zhejiang University |
|---|
| Department of Agriculture and Food,         |
| government of Western Australia             |
| Department of Agriculture and Food,         |
| government of Western Australia             |

Guoping Zhang Chengdao Li

Xu Liu

### INTERNATIONAL COMMITTEE

Jason Eglinton (Australia) Wolfgang Friedt (Germany) Euclydes Minella (Brazil) Stefania Grando (ICARDA, Syria) Bryan Harvey (Canada) Oga Kovaleva (Russia) Stanca Michelle (Italy) Wayne Powell (United Kingdom) Kazuhiro Sato (Japan) Alan Schulman (Finland) Kevin Smith (USA) Jaroslav Spunar (Czech) Guoping Zhang (China)

#### LOCAL COMMITTEE

Xu Liu (Chairman) Jianping Chen Chengdao Li Yuezi Tao Ping Wu Xingquan Yang Guoping Zhang Jing Zhang Meixue Zhou

#### SPONSORS

Zhejiang University, China National Science Foundation of China Zhejiang Provincial Natural Science Foundation of China Zhejiang Academy of Agricultural Sciences, China Barley Professional Committee of Crop Science Society of China The KC Wong Education Foundation, Hong Kong Key Laboratory of Crop Germplasm Resource of Zhejiang Province, China

# Contents

| 1 | <b>Evolution of Wild Barley and Barley Improvement</b><br>Eviatar Nevo  | 1  |
|---|---|----|
| 2 | Genetic Diversity in Latvian Spring Barley<br>Association Mapping Population<br>Ieva Mezaka, Linda Legzdina, Robbie Waugh, Timothy J. Close,<br>and Nils Rostoks  | 25 |
| 3 | Genome-Wide Association Mapping of Malting Quality<br>Traits in Relevant Barley Germplasm in Uruguay<br>Ariel Castro, Lorena Cammarota, Blanca Gomez, Lucia Gutierrez,<br>Patrick M. Hayes, Andres Locatelli, Lucia Motta, and Sergio Pieroni                             | 37 |
| 4 | The "Italian" Barley Genetic Mutant Collection:<br>Conservation, Development of New Mutants and Use<br>Antonio Michele Stanca, Giorgio Tumino, Donata Pagani,<br>Fulvia Rizza, Renzo Alberici, Udda Lundqvist, Caterina Morcia,<br>Alessandro Tondelli, and Valeria Terzi | 47 |
| 5 | Alpha-Amylase Allelic Variation in Domesticated<br>and Wild Barley<br>Suong Cu, Sophia Roumeliotis, and Jason Eglinton  | 57 |
| 6 | Novel Genes from Wild Barley <i>Hordeum</i><br>spontaneum for Barley Improvement<br>Xue Gong, Chengdao Li, Guoping Zhang, Guijun Yan,<br>Reg Lance, and Dongfa Sun  | 69 |
| 7 | <b>The Distribution of the</b> <i>Hordoindoline</i> <b>Genes</b><br><b>and Identification of</b> <i>Puroindoline b–2 Variant</i><br><b>Gene Homologs in the Genus</b> <i>Hordeum</i><br>Yohei Terasawa, Kanenori Takata, and Tatsuya M. Ikeda                             | 87 |

| 8  | Exploiting and Utilizing the Novel Annual Wild<br>Barleys Germplasms on the Qing-Tibetan Plateau<br>Dongfa Sun, Tingwen Xu, Guoping Zhang, Zhao ling,<br>Daokun Sun, and Ding Yi   | 99  |
|----|--|-----|
| 9  | Agronomic and Quality Attributes of Worldwide<br>Primitive Barley Subspecies<br>Abderrazek Jilal, Stefania Grando, Robert James Henry,<br>Nicole Rice, and Salvatore Ceccarelli  | 115 |
| 10 | <b>Differences between Steely and Mealy Barley Samples</b><br>Associated with Endosperm Modification<br>Barbara Ferrari, Marina Baronchelli, Antonio M. Stanca,<br>Luigi Cattivelli, and Alberto Gianinetti  | 125 |
| 11 | Genotypic Difference in Molecular Spectral Features<br>of Cellulosic Compounds and Nutrient Supply<br>in Barley: A Review<br>Peiqiang Yu   | 133 |
| 12 | Use of Barley Flour to Lower the Glycemic Index of Food:<br>Air Classification β-Glucan-Enrichment and Postprandial<br>Glycemic Response After Consumption of Bread Made<br>with Barley β-Glucan-Enriched Flour Fractions<br>Francesca Finocchiaro, Alberto Gianinetti, Barbara Ferrari,<br>Antonio Michele Stanca, and Luigi Cattivelli | 141 |
| 13 | Food Preparation from Hulless Barley in Tibet<br>Nyima Tashi, Tang Yawei, and Zeng Xingquan  | 151 |
| 14 | Screening Hull-less Barley Mutants for Potential<br>Use in Grain Whisky Distilling<br>John Stuart Swanston and Jill Elaine Middlefell-Williams   | 159 |
| 15 | Natural Variation in Grain Iron and Zinc<br>Concentrations of Wild Barley, <i>Hordeum spontaneum</i> ,<br>Populations from Israel<br>Jun Yan, Fang Wang, Rongzhi Yang, Tangfu Xiao,<br>Tzion Fahima, Yehoshua Saranga, Abraham Korol,<br>Eviatar Nevo, and Jianping Cheng  | 169 |
| 16 | Genes Controlling Low Phytic Acid in Plants:<br>Identifying Targets for Barley Breeding<br>Hongxia Ye, Chengdao Li, Matthew Bellgard,<br>Reg Lance, and Dianxing Wu  | 185 |
| 17 | Correlation Analysis of Functional<br>Components of Barley Grain<br>Tao Yang, Ya-Wen Zeng, Xiao-Ying Pu, Juan Du,<br>and Shu-ming Yang   | 199 |

Contents

| 18 | Genome-Wide Association Mapping Identifies<br>Disease-Resistance QTLs in Barley Germplasm<br>from Latin America  | 209 |
|----|--|-----|
|    | Lucía Gutiérrez, Natalia Berberian, Flavio Capettini,<br>Esteban Falcioni, Darío Fros, Silvia Germán, Patrick M. Hayes,<br>Julio Huerta-Espino, Sibyl Herrera, Silvia Pereyra,<br>Carlos Pérez, Sergio Sandoval-Islas, Ravi Singh, and Ariel Castro  | 209 |
| 19 | The CC-NB-LRR-type <i>Rdg2a</i> Resistance Gene Evolved<br>Through Recombination and Confers Immunity<br>to the Seed-Borne Barley Leaf Stripe Pathogen<br>in the Absence of Hypersensitive Cell Death<br>Chiara Biselli, Davide Bulgarelli, Nicholas C. Collins,<br>Paul Schulze-Lefert, Antonio Michele Stanca, Luigi Cattivelli, and<br>Giampiero Valè   | 217 |
| 20 | Increased Auxin Content and Altered Auxin Response<br>in Barley Necrotic Mutant <i>nec1</i><br>Anete Keisa, Ilva Nakurte, Laura Kunga, Liga Kale,<br>and Nils Rostoks  | 229 |
| 21 | <b>Vulnerability of Cultivated and Wild Barley</b><br><b>to African Stem Rust Race TTKSK</b><br>Brian J. Steffenson, Hao Zhou, Yuan Chai, and Stefania Grando  | 243 |
| 22 | Genome-Wide Association Mapping Reveals Genetic<br>Architecture of Durable Spot Blotch Resistance<br>in US Barley Breeding Germplasm<br>Hao Zhou and Brian J. Steffenson   | 257 |
| 23 | Genetic Fine Mapping of a Novel Leaf Rust Resistance<br>Gene and a <i>Barley Yellow Dwarf Virus</i> Tolerance (BYDV)<br>Introgressed from <i>Hordeum bulbosum</i> by the Use<br>of the 9K iSelect Chip<br>Perovic Dragan, Doris Kopahnke, Brian J. Steffenson, Jutta Förster,<br>Janine König, Benjamin Kilian, Jörg Plieske, Gregor Durstewitz,<br>Viktor Korzun, Ilona Kraemer, Antje Habekuss, Paul Johnston,<br>Richrad Pickering, and Frank Ordon | 269 |
| 24 | A major QTL Controlling Adult Plant Resistance<br>for Barley Leaf Rust<br>Chengdao Li, Sanjiv Gupta, Xiao-Qi Zhang, Sharon Westcott,<br>Jian Yang, Robert Park, Greg Platz, Robert Loughman,<br>and Reg Lance  | 285 |

| Co | ont | en | ts |
|----|-----|----|----|
|    |     |    |    |

| 25 | Large Population with Low Marker Density Verse Small<br>Population with High Marker Density for QTL Mapping:<br>A Case Study for Mapping QTL Controlling Barley<br>Net Blotch Resistance  | 301 |
|----|---|-----|
|    | Jian Yang, Chengdao Li, Xue Gong, Sanjiv Gupta, Reg Lance,<br>Guoping Zhang, Rob Loughman, and Jun Zhu  |     |
| 26 | <b>"Deep Phenotyping" of Early Plant Response to Abiotic</b><br><b>Stress Using Non-invasive Approaches in Barley</b><br>Agim Ballvora, Christoph Römer, Mirwaes Wahabzada,<br>Uwe Rascher, Christian Thurau, Christian Bauckhage,<br>Kristian Kersting, Lutz Plümer, and Jens Léon | 317 |
| 27 | <b>Barley Adaptation: Teachings from Landraces</b><br><b>Will Help to Respond to Climate Change</b><br>Ernesto Igartua, Ildikó Karsai, M. Cristina Casao, Otto Veisz,<br>M. Pilar Gracia, and Ana M. Casas  | 327 |
| 28 | <b>Development of Recombinant Chromosome</b><br><b>Substitution Lines for Aluminum Tolerance in Barley</b><br>Kazuhiro Sato and Jianfeng Ma   | 339 |
| 29 | New and Renewed Breeding Methodology<br>Hayes Patrick and Cuesta-Marcos Alfonso   | 349 |
| 30 | <b>Barley in Tropical Areas: The Brazilian Experience</b><br>Euclydes Minella   | 359 |
| 31 | Performance and Yield Components of Forage Barley<br>Grown Under Harsh Environmental Conditions of Kuwait<br>Habibah S. Al-Menaie, Hayam S. Mahgoub, Ouhoud Al-Ragam,<br>Noor Al-Dosery, Meena Mathew, and Nisha Suresh   | 367 |
| 32 | Variability of Spring Barley Traits Essential for Organic<br>Farming in Association Mapping Population<br>Linda Legzdina, Ieva Mezaka, Indra Beinarovica, Aina Kokare,<br>Guna Usele, Dace Piliksere, and Nils Rostoks  | 375 |
| 33 | <b>Barley Production and Breeding in Europe:</b><br><b>Modern Cultivars Combine Disease Resistance,</b><br><b>Malting Quality and High Yield</b><br>Wolfgang Friedt and Frank Ordon   | 389 |
| 34 | <b>Variation in Phenological Development of Winter Barley</b><br>Novo Pržulj, Vojislava Momèiloviæ, Dragan Perović,<br>and Miloš Nožinić  | 401 |

| Contents |
|----------|
|----------|

| 35 | Leaf Number and Thermal Requirements<br>for Leaf Development in Winter Barley<br>Vojislava Momčilović, Novo Pržulj, Miloš Nožinić,<br>and Dragan Perović   | 413 |
|----|--|-----|
| 36 | Characterization of the Barley ( <i>Hordeum vulgare</i> L.)<br>miRNome: A Computational-Based Update<br>on MicroRNAs and Their Targets<br>Moreno Colaiacovo, Cristina Crosatti, Lorenzo Giusti,<br>Renzo Alberici, Luigi Cattivelli, and Primetta Faccioli | 427 |
| 37 | <b>The Construction of Molecular Genetic Map</b><br><b>of Barley Using SRAP Markers</b><br>Leilei L. Guo, Xianjun J. Liu, Xinchun C. Liu, Zhimin M. Yang,<br>Deyuan Y. Kong, Yujing J. He, and Zongyun Y. Feng   | 433 |
| 38 | Phenotypic Evaluation of Spring Barley RIL MappingPopulations for Pre-Harvest Sprouting, FusariumHead Blight and β-GlucansLinda Legzdina, Mara Bleidere, Guna Usele, Daiga Vilcane,Indra Beinarovica, Ieva Mezaka, Zaiga Jansone, and Nils Rostoks         | 441 |
| 39 | Molecular Mechanisms for Covered<br>vs. Naked Caryopsis in Barley<br>Shin Taketa, Takahisa Yuo, Yuko Yamashita, Mika Ozeki,<br>Naoto Haruyama, Maejima Hidekazu, Hiroyuki Kanamori,<br>Takashi Matsumoto, Katsuyuki Kakeda, and Kazuhiro Sato              | 453 |

# Chapter 1 Evolution of Wild Barley and Barley Improvement

**Eviatar Nevo** 

**Abstract** Wild barley, Hordeum spontaneum, the progenitor of cultivated barley, Hordeum vulgare, originated 5.5 million years ago in southwest Asia, is distributed in the Eastern Mediterranean, Balkans, North Africa, Central Asia, and Tibet. H. vulgare, the fourth important world crop, used for animal feed, beer, and human food was domesticated polyphyletically by humans 10,000 years ago in the Neolithic revolution in at least three centers: Fertile Crescent, Central Asia, and Tibet. H. vulgare with thousands of land races and cultivars is widespread where other crops cannot adapt, yet it deteriorated genetically, especially due to pure breeding, and needs genetic reinforcement. H. spontaneum, the best hope for barley improvement, is a hardy ecological generalist, adapted to a wide range of extreme latitudes, altitudes, climates (warm and cold), and soils. Adaptations occur at all levels: genomically, proteomically, and phenomically both regionally and locally. It displays "archipelago" genetic structure, rich genetically, and harbors immense adaptive abiotic and biotic resistances precious to barley and cereal improvement. Sequencing the H. spontaneum genome will reveal huge, mostly untapped, genetic resources. The current global warming stresses H. spontaneum, and so it is imperative to conserve it in situ and ex situ to safeguard its future immense contribution to barley and cereal improvement, thereby helping to fight hunger.

Keywords Hordeum spontaneum • Polyphyletic domestication • Genetic resources

E. Nevo (🖂)

Institute of Evolution, University of Haifa, Mount Carmel, Haifa 31905, Israel e-mail: nevo@research.haifa.ac.il

#### 1.1 Introduction

#### 1.1.1 Cultivated Barley, Hordeum vulgare L.: Domestication and Origin

Cultivated barley, Hordeum vulgare L., is one of the main cereals of the belt of Mediterranean agriculture, a founder crop of Old World Neolithic food production, and one of the earliest domesticated crops (Harlan and Zohary 1966; Zohary et al. 2012). It is an important crop, ranking fourth (at 136 million tons) in 2007, in world crop production in an area of 566,000 km<sup>2</sup> (http://faostat.fao.org/faostat). Barley is used for animal feed, brewing malts, and human food (in this order). In Mediterranean agriculture, barley is a companion of wheat but is regarded as an inferior staple and is known as the poor man's bread. Barley is a short-season, early-maturing grain with a high yield potential and grows in widely varying environments, including extreme latitudes where other crops cannot adapt (Harlan 1976). It extends far into the arctic, reaching the upper limit of cultivation in high mountains, desert oases, and desert fringes. It is more salt and drought resistant than other cereals. Barley is a cool-season crop. It can tolerate high and low temperatures if the humidity is low but avoids warm-humid climates. It grows in cold highlands such as Mexico, the Andes, East Africa, and Tibet. Major production areas of barley are Europe, the Mediterranean region, Ethiopia, the Near East, Russia, China, India, Canada, United States, and Australia.

#### 1.2 Domestication

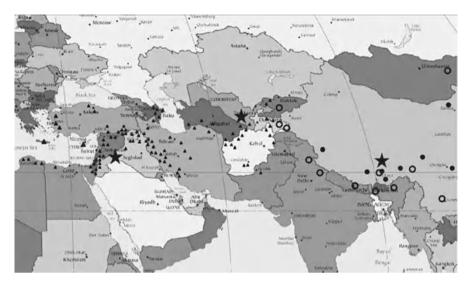
Barley first appeared in several preagriculture or incipient sites in southwest Asia. The remains are of brittle two-rowed forms, morphologically identical with presentday *H. spontaneum* wild barley and apparently collected in nature (Zohary et al. 2012 and their Fig. 16). The earliest records of such wild barley harvest come from ca. 50,000 years BP Kebara (Lev et al. 2005) and from ca. 23,000 years BP Ohallo II, a submerged early Epipaleolithic site on the south shore of the Lake of Galilee, Israel (Kislev et al. 1992; Weiss et al. 2004), as brittle two-rowed forms, morphologically identical with the progenitor of barley, Hordeum spontaneum, apparently collected in the wild. Other sites of H. spontaneum collection from the wild from 15.500 to 10.150 BP, including Jericho (Kislev 1997), appear in Zohary et al. (2012, p. 56). Like the domestication model advocated for wild emmer wheat (Feldman and Kislev 2007), domestication occurred independently in sites across the Levant. Moreover, recent proposals suggest Central Asia (Morrell and Clegg 2007) and Tibet (see discussion in Dai et al. 2012) as additional centers of wild barley domestications. According to this view, the linked genes for nonbrittleness (Bt, and Bt<sub>a</sub>) were transferred to numerous wild barley genotypes through multiple spontaneous hybridizations, followed by human selection. The rich genetic variation of the progenitor,

*H. spontaneum* (Nevo 1992, and see later), as well as its superb thermogenesis (Nevo et al. 1992), has enabled it to tolerate biotic and abiotic stresses and succeed under cultivation in the warm-dry Near East and in cold-dry Tibet. These advantages of wild barley may explain the wider ecogeographic range of wild and cultivated barley as compared to those of wheat. Current archaeological finds show barley as a founder crop of the southwest Asian Neolithic agriculture and as a close companion of emmer and einkorn wheats (Zohary et al. 2012; but see Morrell and Clegg 2007 and Dai et al. 2012). Future studies will highlight the full domestication scenario of *H. spontaneum* in Asia.

#### 1.3 Origin

The grass family Poaceae originated at the Upper Cretaceous (Prasad et al. 2005). The genera *Hordeum* and *Triticum* diverged about 13 Mya (million years ago) (Gaut 2002). The genus *Hordeum* evolved ~12 Mya in southwest Asia and spread into Europe and Central Asia. Multiple intercontinental dispersals shaped the distribution area of *Hordeum* (Blattner 2006). The divergence of *H. spontaneum* from the Near East and Tibet is around 5.5 Mya (Dai et al. 2012), whereas barley (*Hordeum* vulgare) was domesticated around 10,000 years ago (see earlier).

The progenitor of barley is wild barley, Hordeum spontaneum (Harlan and Zohary 1966; Zohary 1969). H. spontaneum is an annual brittle two-rowed diploid (2n=14), predominantly self-pollinated (but see Brown et al. 1978, reporting on 0-9.6% outcrossing, averaging 1.6%) and a strong colonizer species penetrating Central Asia and Tibet (Fig. 1.1). A population-genetic analysis based on 795 loci, in 506 individuals of the progenitor Hordeum spontaneum, the cultivar Hordeum vulgare, and their hybrid Hordeum agriocrithon, concluded that barley cultivars form a distinct species, derived from the progenitor. Numerous cultivars and land races of barley have nonbrittle ears. Nonbrittle mutations survive primarily under domestication, and nonshattering ears, as well as *thresh-1*, the locus of threshability (Schmalenbach et al. 2011), are signatures of cultivation. In spite of these substantial differences between H. spontaneum, the progenitor, and H. vulgare, the human derivative, Zohary et al. (2012) concluded that splitting the two entities into separate species is genetically unjustified and that the main cultivated barley types represent races of a single crop species. Notably, Darwin (1859) considered domestication as a gigantic evolutionary experiment in adaptation and speciation, generating incipient species. Domestication was performed by humans primarily during the last 10,000 years mimicking speciation in nature (Wei et al. 2005). It leads to adaptive syndromes fitting human ecology (Harlan 1992). H. spontaneum and H. vulgare appear to be both reproductively (hybrids are selected against) and ecologically (occupying separate ecological niches) independent species. They conform to the biological species concept based on reproductive biology and ecological compatibility. If agriculture was to disappear, then, in all likelihood, cultivated barley would disappear also, along with man-made habitats, with *H. spontaneum* the only surviving



**Fig. 1.1** Distribution of sites of wild barley (*Triangle*: wild barley in the Near East (*left star*) and Central Asia (*middle star*) (Harlan and Zohary 1966). *Dot*: wild barley in the Tibetan Plateau (*right star*) and its vicinity (Ma 2000). *Circle*: wild barley collected by Prof. Kazuhiro Sato (Okayama University, personal communication))

species (Wei et al. 2005). Even wild *H. spontaneum* shows signatures of phenotypic and genotypic stresses due to global warming (Nevo et al. 2012).

Hordeum spontaneum is distributed in the Eastern Mediterranean basin and the west Asiatic countries, penetrating into the Aegean region and North Africa to Morocco. It extends eastward to Central Asian areas (Turkmenia, Afghanistan, Ladakh, and Tibet) (Fig. 1.1). Wild barley occupies both primary and segetal habitats. Its center of origin and diversity was considered, until recently, in the Near East Fertile Crescent, displaying high genetic diversity in Israel, Golan Heights, and Jordan and extending across Asia to Tibet (Zohary et al. 2012). See the current distribution of *H. spontaneum* in Zohary et al. (2012), Morrell and Clegg (2007), and Dai et al. (2012) (Fig. 1.1). Extensive genetic diversity was found in *H. spontaneum* in Tibet using 1,300 markers across the genome (Dai et al. 2012, and their Fig. 1). Zohary (1999) argued that the fixation of independent mutations at nonallelic, nonbrittle ear loci in cultivated barley is strongly suggestive of at least two centers of domestications. Chloroplast DNA microsatellites support a polyphyletic origin for barley (Molina-Cano et al. 2005). Likewise, differences in haplotype frequency among geographic regions at multiple loci infer at least two domestications of barley: one within the Fertile Crescent (see Badr et al. 2000; Lev-Yadun et al. 2000; Zohary et al. 2012) and the second 1,500–3,000 km farther east (Morrell and Clegg 2007). Finally, another center of domestication of barley in Tibet was suggested, based on 1,300 DArT P/L (Diversity Arrays Technology Pty Ltd) (Dai et al. 2012). In the Near East, wild barley is adapted primarily to warm and dry climates and only rarely found above 1,500 m. However, in Tibet it thrives above 4,000 m and is adapted to cold and dry environments and may have developed after diverging from the Near East adaptive complexes to a cold and dry climatic regime (Dai et al. 2012).

#### 1.4 Genetic Diversity in Wild Barley

Genetic diversity is the basis of evolutionary change (Nevo 1978, 1988, 1998a, b, 2004, 2005; Nevo and Beiles 2011). Wild barley, *H. spontaneum*, is rich in adaptive genetic diversity at the genetic (allozyme and DNA), genomic, proteomic, and phenomic levels (see Nevo, wild cereals at http://evolution.haifa.ac.il, and specifically Nevo et al. 1979, 1981, 1983, 1986a, b, c, d, 1997, 1998; Nevo 2004, 2005, 2009b; Chalmers et al. 1992; Baum et al. 1997; Pakniyat et al. 1997; Forster et al. 1997; Owuor et al. 1997; Li et al. 1998; Vicient et al. 1999; Turpeinen et al. 1999, 2003; Kalendar et al. 2000; Close et al. 2000; Gupta et al. 2002, 2004; Sharma et al. 2004; Ivandic et al. 2002, 2003; Huang et al. 2002; Baek et al. 2003; Owuor et al. 2003).

The regional and local allozyme studies in Israel, Turkey, and Iran highlight the following patterns. H. spontaneum in the Near East is very variable genetically. Genetic divergence of populations includes some clinal but primarily regional and local patterns, often displaying sharply geographic divergence over short distances at both single and multilocus genome organization. The average relative genetic differentiation (GST) was 54% within populations, 39% among populations (range 29–48%) within countries, and 8% among the three countries (Table 7 in Nevo et al. 1986c). Allele distribution is characterized by a high proportion of unique alleles (51%) and a high proportion of common alleles that are distributed either locally or sporadically, as well as displaying an "archipelago" genetic structure, where highfrequency allele levels can reside near low ones or none at all. Discriminant analysis by allele frequencies successfully clustered wild barley of each of the three countries (96% correct classification). A substantial portion of allozyme variation in nature is significantly correlated with the environment and is predictable ecologically, chiefly by a combination of humidity and temperature variables. Natural populations of wild barley are, on average, more variable than two composite crosses and landraces of cultivated barley (Nevo 2004). Genetic variation of wild barley is not only rich in the Near East but at least partly adaptive and predictable by ecology and allozyme markers (Nevo 1987). Consequently, *conservation* and *utilization* programs should optimize sampling strategies by following the ecological-genetic factors and molecular markers as effectively predictive guidelines (Nevo et al. 1986c; Nevo 1987; Chalmers et al. 1992; Volis et al. 2001, 2002).

DNA genetic diversity and divergence patterns parallel those of allozymes (Li et al. 2000). This conclusion suggests that climatic selection through aridity stress may be an important factor acting on both structural protein coding and presumably partly regulatory noncoding DNA regions resulting in adaptive patterns, for example, in intergenic and genic SSRs (Li et al. 2002, 2004). The population structure of *H. spontaneum* is strongly correlated with temperature and precipitation (Hubner et al. 2009). These and other multiple cases indicate that genetic diversity across the genome is driven, to a substantial yet unknown quantity, by natural selection. The latter overrides nonselective forces like gene flow and stochastic factors, revealing how plants respond to stressful environments (Cronin et al. 2007; Fitzgerald et al. 2011; Hubner et al. 2009; Nevo 1992, 2011a, b, c). Recent increases in the availability of expressed sequence tag (EST) data have facilitated the development of microsatellite (SSR) markers in plants, including cereals, enabling interspecific transferability and comparative mapping of barley EST-SSR markers in wheat, rye, and rice (Varshney et al. 2005). Development of new microsatellites in barley reinforces genetic mapping (Li et al. 2003). Genomic SSR markers displayed higher polymorphism than EST-SSRs. The latter, however, displayed clearer separation between wild and cultivated barley (Chabane et al. 2005). The EST-SSRs are applicable to barley genetic resources, providing direct estimates of functional biodiversity. EST-SNP are the best markers for typing gene bank accessions, and the AFLP and EST-SSR markers are more suitable for diversity analysis and fingerprinting (Varshney et al. 2007). Analysis of molecular diversity, population structure, and linkage disequilibrium was conducted in a worldwide survey of cultivated barleys (Malysheva-Otto et al. 2006). Low levels of linkage disequilibrium in wild barley were recorded despite the high rate of self-fertilization, ~98% (Morrell et al. 2005). High-resolution genotyping of wild barley and fine mapping facilitate QTL fine mapping and cloning (Schmalenbach et al. 2011). This enabled the fine mapping of the threshability locus *thresh-1* on chromosome 1H. *Thresh-1* controls grain threshability and played an important role in domestication.

#### **1.5** Adaptive Complexes in the Near East

#### 1.5.1 Phenotypic Adaptations

Israeli populations of *H. spontaneum* display dramatic variation in phenotypic traits across Israel in accordance with climatic and edaphic variations from robust mesic phenotypes to slender xeric genotypes. The genetic basis of this phenotypic variation in ten variables, including germination, earliness, biomass, and yield, was identified in common garden experiments in the mesic (Mount Carmel, Haifa) and xeric Avedat and Sde Boker in the northern Negev desert (Nevo et al. 1984, including several figures demonstrating the variation). Adaptive variation patterns of germination and desiccation of mesic and xeric phenotypes include longer seed dormancy, roots, and desiccation tolerance in xeric plants (Chen et al. 2002, 2004a, b). Likewise, small and dark kernels characterize xeric and high-solar-exposed populations (Chen et al. 2004c). The genetic basis of wild barley caryopsis dormancy and seedling desiccation tolerance at germination was described by Zhang et al. (2002, 2005). Xeric phenotypes had deeper dormancy but less seedling salt tolerance (Yan et al. 2008). Fifteen agronomic, morphological, developmental, and fertility traits differentiated at the

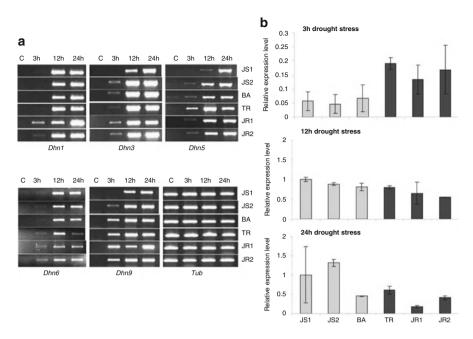
100-m Tabigha microsite, subdivided into 50 m of wetter basalt and 50 m of drier terra rossa soil (Ivandic et al. 2000). Terra rossa genotypes had better resistance to drought than basalt genotypes.

Edaphic natural selection strongly diverges phenotypes and genotypes at microscales as was also shown in the microclimatic divergent microsites of Newe Ya'ar (Nevo et al. 1986a) and "Evolution Canyon" (Nevo et al. 1997). Growth characteristics diverge distinctly in wild barley from different habitats (van Rijn et al. 2000) associated with AFLP markers (van Rijn et al. 2001; Vanhala et al. 2004), growth rates (Verhoeven et al. 2004a, b), and seedling desiccation tolerance (Zhang et al. 2002, 2005; Yan et al. 2008, 2011).

#### **1.6 Genotypic Adaptations**

#### 1.6.1 Abiotic Genetic Resources of Drought and Salinity Resistances in Hordeum spontaneum

Drought and salinity are the major abiotic stresses that threaten food supplies around the world. Wild relatives of wheat and particularly barley harbor immense potential for drought and salt tolerance. Triticum dicoccoides (Gustafson et al. 2009; Nevo 2011a), but particularly Hordeum spontaneum (Chen 2005), the progenitors of cultivated wheat and barley, respectively, developed rich genetic diversities for drought and salt tolerance (Nevo and Chen 2010 and their references) with great potential in plant breeding for stress environments (Blum 1988). Drought resistance in wild barley from Israel, including physiology, gene identification, and QTL mapping, was extensively studied by Chen (2005) and Chen et al. (2002, 2004a, b, c, 2009, 2010, 2011a, b). Multilevel regulation and signaling processes associated with adaptation to terminal drought in wild emmer wheat were analyzed by Krugman et al. (2010 and references therein), followed by transcriptomic and metabolomic profiles in drought adaptation mechanisms in wild emmer (Krugman et al. 2011). A total of 5,892 transcripts were identified in this study between drought-resistant and drought-susceptible genotypes. Two hundred and twenty-one well-studied genes involved 26% regulatory genes including transcriptional regulation, RNA binding, kinase activity, and calcium and abscisic acid signal affecting stomatal closure. Additional adaptive genes were involved in wall adjustment, cuticular wax deposition, lignification, osmoregulation, redox homeostasis, dehydration protection, and drought-induced senescence. Tolerant genes, gene networks, and OTLs within a multidisciplinary context will play an increasing role in crop breeding programs to develop drought- and saline-tolerant crops, especially with the ongoing global warming associated with drought (IPCC 2010). A huge amount of literature, impractical to cite here, describes patterns and mechanisms of genetic resources from wild relatives as candidate genes for crop improvement. I will briefly overview three in-depth studies involving dehydrins and two novel genes, Hsdr4 and Eibi 1, studied at the Institute of Evolution.



**Fig. 1.2** (a) Differential expression patterns of *Dhn*1, 3, 5, 6, and 9 detected by RT-PCR. The RT-PCR was carried out with gene-specific primers, using cDNA obtained from six wild barley genotypes (JS1, JS2, BA, JR1, JR2, TR) after 0 (control, C), 3, 12, and 24 h of dehydration. As a control for relative amount of DNA, RT-PCR with gene-specific primers for  $\alpha$ -*tubulin (Tub)* was performed. (b) Expression of Dhn6 detected by quantitative real-time PCR. Real-time PCR was carried out with cDNA obtained from six barley genotypes (JS1, JS2, BA, TR, JR1, and JR2) after 3, 12, and 24 h of dehydration. Quantification is based on  $C_1$  values that were normalized using the *C1* value corresponding to a barley (housekeeping)  $\alpha$ -*tubulin* gene. Two independent plant samples for each genotype were examined in triplicate. Each value is the mean±SE (*n*=2) (From Suprunova et al. 2004)

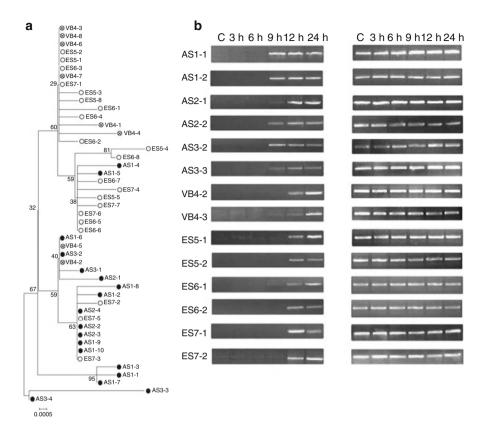
#### 1.6.2 Differential Expression of Dehydrins in Wild Barley at Regional and Local Scales

Dehydrins (DHNs; Lea D-11) are water-soluble lipid vesicle-associated proteins involved in adaptive responses of plants to drought, low temperature, and salinity (Close et al. 2000). The assembly of several domains into consistent permutations resulted in DHN polypeptide lengths from 82 to 575 amino acid residues. Allelic variation in *Dhn* genes provides a rich repertoire for drought-stress tolerance in barley and other Triticeae species. Regionally, tolerant and sensitive genotypes were identified from Israeli and Jordanian wild barley *H. spontaneum* populations in dehydrin genes (*Dhn* 1, 3, 5, 6, and 9) (Suprunova et al. 2004) (Fig. 1.2). The five *Dhn* genes were upregulated by dehydration in resistant and sensitive wild barley

genotypes and remarkably so in *Dhn1* and *Dhn6* genes, depending on the duration of dehydration stress. *Dhn1* reacted earlier, after 3 h, and displayed higher resistance (at 12 and 24 h) in resistant compared to sensitive genotypes. The expression level of *Dhn6* was significantly higher in the resistant genotypes at earlier stages of stress, but after 12 and 24 h, *Dhn6* expression was relatively higher in sensitive genotypes. These results indicate adaptive responses of these genes in dehydration tolerance *regionally* in wild barley (Fig. 1.2). We continued to test *Dhn* genes *locally* at "Evolution Canyon."

"Evolution Canyon" I, at lower Nahal Oren, Mount Carmel, Israel, is a natural microscale model for studying evolution in action highlighting biodiversity evolution, adaptive radiation, and incipient sympatric speciation across life (Nevo list of "Evolution Canyon" at http://evolution.haifa.ac.il and reviewed in Nevo 1995, 2006a, 2009a, 2011b, c, 2012). Wild barley, Hordeum spontaneum, is a major model organism at ECI, displaying interslope adaptive molecular-genetic divergence (Nevo et al. 1997; Owuor et al. 1997) and incipient sympatric speciation (Parnas 2006; Nevo 2006a). The adaptive divergence occurs between the "African" xeric, tropical south-facing slope (AS=SFS), and the "European," mesic, temperate north-facing slope (ES=NFS), separated, on average, by 200 m. Dhn1 of wild barley was examined in 47 genotypes at "Evolution Canyon" I, 4-10 individuals in each of seven stations (populations) in an area of 7,000 m<sup>2</sup>. The analysis was conducted on sequence diversity at the 5' upstream flanking region of the *Dhn1* gene. Rich diversity was found in 29 haplotypes, derived from 45 SNPs in a total of 708 bp sites. Most haplotypes, 25 of 29 (86.2%), were represented by one genotype, that is, unique to one population. Only a single haplotype was common to both slopes. Nucleotide diversity was higher on the AS (Fig. 1.3a) as in 64% of other model organisms tested at ECI (Nevo 2009a). Haplotype diversity was higher on the ES. Interslope divergence was significantly higher than intraslope divergence, and SNP neutrality was rejected by the Tajima test. Dhn1 expression under dehydration displayed interslope divergent expression between AS and ES genotypes (Fig. 1.3b), unfolding the adaptive nature of Dhn1 drought resistance. Microclimatic natural selection appears to be the most likely evolutionary driving force causing adaptive interslope Dhn1 divergent evolution at ECI.

We also examined the genetic pattern of *Dhn6* in 48 genotypes of wild barley at ECI (Yang et al. 2012) because it is also strictly related to drought resistance in barley. A recent insertion of 342 bp in 5'UT primarily at the upper more xeric stations of the opposite slopes, AS and ES, was associated with earlier upregulation of *Dhn6* after dehydration. Both coding SNP nucleotide and haplotype diversity (see Fig. 2 in Yang et al. 2012) were higher on the AS than on the ES, and the applied Tajima D and Fu Li tests rejected neutrality of SNP diversity. Differential expression patterns of *Dhn6* were detected after different hours of dehydration. The interslope genetic divergence of amino acid sequences indicated significant positive selection of *Dhn6*. Clearly, *Dhn6* diversity was subjected to microclimatic divergent natural selection and was adaptively associated with drought resistance of wild barley at "Evolution Canyon" I, paralleling *Dhn1* (Yang et al. 2012).



**Fig. 1.3** (a) Dendrogram of the genetic relationships of 47 genotypes of wild barley, *H. spontaneum*, from seven populations representing the AS (*black circles*), ES (*blank circles*), and VB (*x-circles*) in "Evolution Canyon" I, Israel. These genotypes were obtained from the dehydrin 1 alignment sequence, based on Nei's calculated nucleotide diversity (*p*-distance) values (see scale), using the neighbor-joining method. Numbers on branches are percentage values from bootstrap analysis (1,000 replicates).(b) Differential expression patterns of Dhn1 detected by RT-PCR. The RT-PCR of *Dhn1* was using the cDNA from the 14 genotypes (two from each station) after 0 (control, C), 3, 6, 8, 12, and 24 h after dehydration with  $\alpha$ -tubulin (*Tub*) as a control (From Yan et al. 2008, Figs. 4 and 5)

#### 1.6.3 Hsdr4 Novel Gene Involved in Water-Stress Tolerance in Wild Barley

In search of drought-resistant genes in wild barley, we identified a novel gene, *Hsdr4* (Suprunova et al. 2007). Gene expression profiles of water-stress-tolerant versus water-stress-sensitive wild barley genotypes were compared under severe dehydration stress applied at the seedling stage using cDNA AFLP analysis. Seventy out of 1,100 transcript-derived fragments (TDFs) displayed differential expression between control and stress conditions. Eleven of them showed clear up- or down-regulation differences between tolerant and susceptible genotypes. These TDFs